SOIL ACIDIFICATION

Chouteau County January 11, 2016

Clain Jones <u>claini@montana.edu</u> 994-6076



MSU Soil Fertility Extension

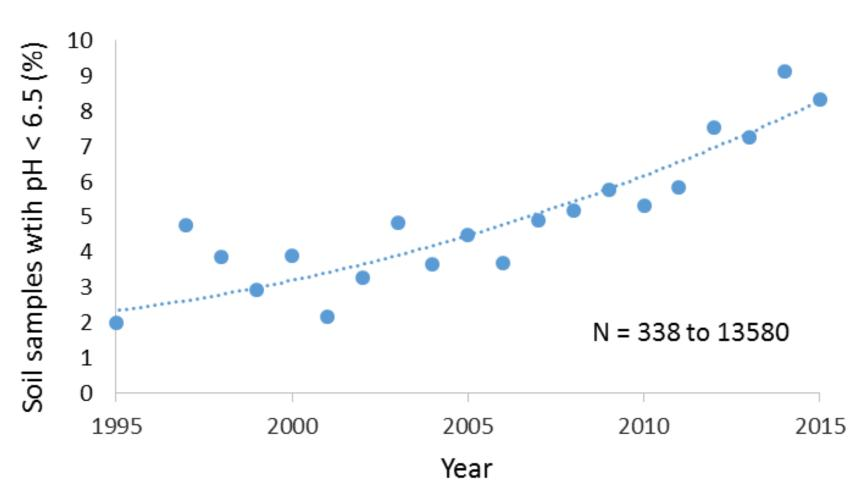


- Illustrate consequences of acidic soils to crop production
- Present soil and agronomic conditions that lead to acidic soils
- Explain how to recognize and test acidic soil
- Present management options to slow further acidification and increase productivity of acidic soil

Questions for you

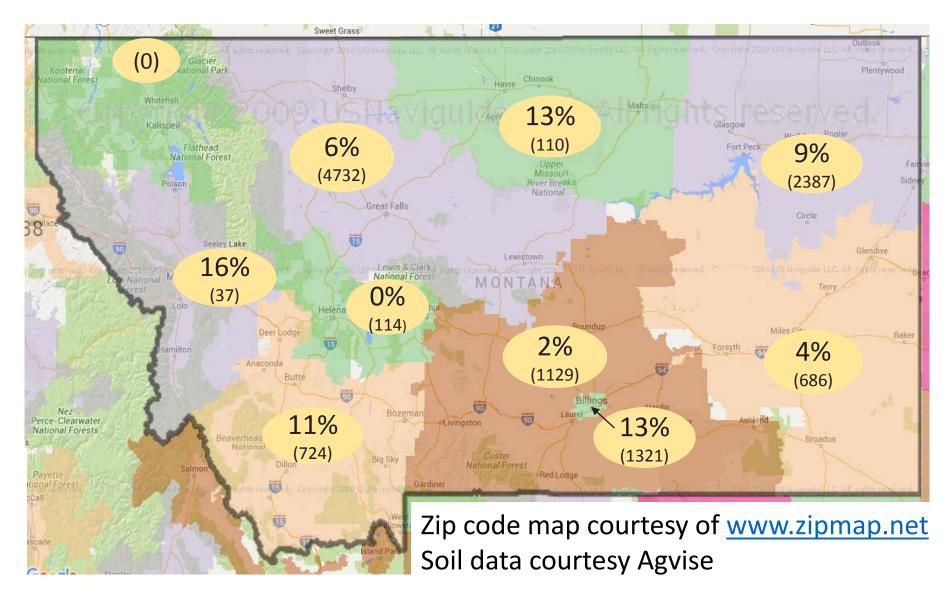
- How many think you have seen yield losses from acidic soils?
- How many of you have soil pH levels below 5.5?

Acidic soil samples (pH<6.5) are increasing in MT



Unpub data Agvise

% of 2015 soil samples pH < 6.4 by zip code region (# samples)

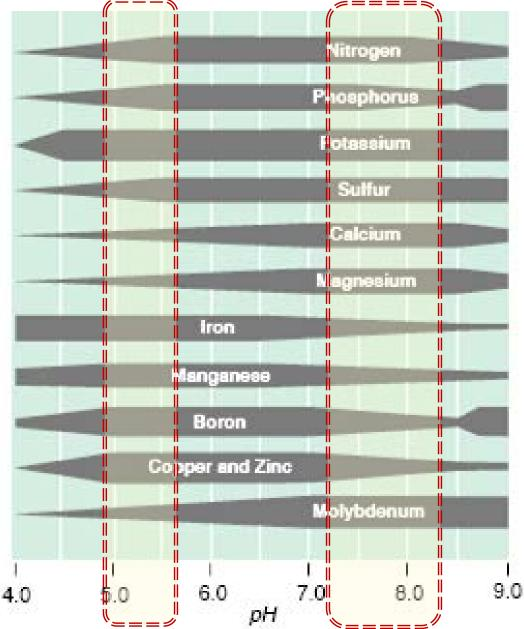


Some may represent adviser's business location rather than farm location

pH affects soil nutrient availability

Low pH, acidic soils – may limit N, Ca, Mg, Mo because they don't stick tight and can leach away (Fe) or form minerals (P)

High pH, alkaline calcareous soils – may limit P, Fe, Mn, B, Cu, Zn because they stick tight to the soil, plant can't get them



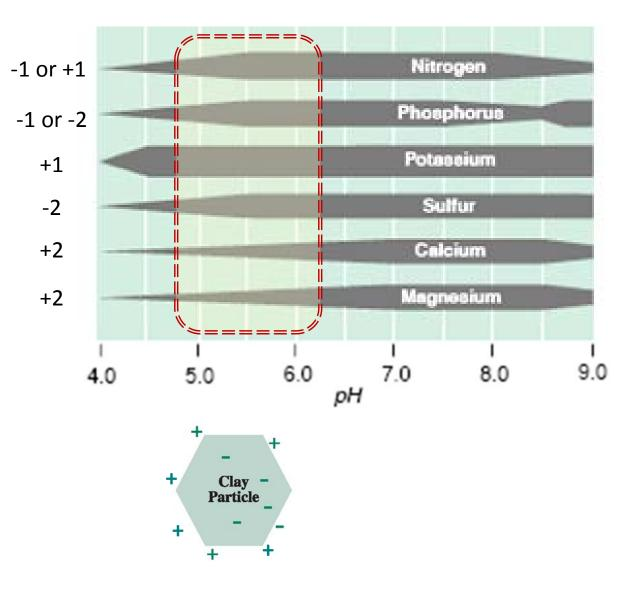
pH affects soil nutrient availability

What happens when large + ions are in a lower pH?

They let go!

Then what?

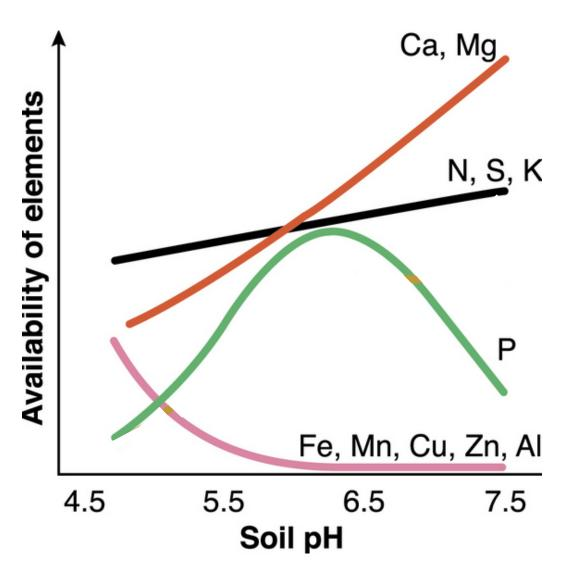
They can be leached from the soil and therefore no longer available!



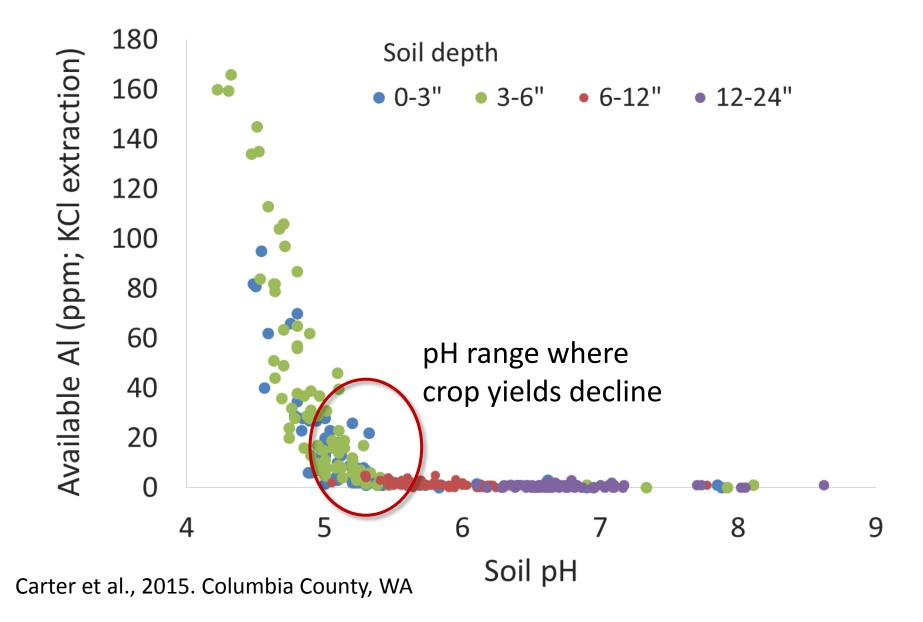
Soil pH and nutrient availability

At low soil pH:

- Plants go hungry for some nutrients
- Nutrients can be lost to environment
- Al and Mn reach toxic levels



Low pH increases Al to toxic levels



Plant symptoms of Al toxicity

- Roots: witch's broom roots, thickened, twisted, club ends, stubby, no fine branching
- Leaves: yellowing, purple upper leaves, stunted growth
- Reduced yields
- Higher impact on forage than grain yield (Johnson et al., 1997)



Acid soils have many additional negative impacts

- Herbicide persistence (Raeder et al., 2015)
- Damaging to rhizobia (N-fixing by legumes)
- Increase in fungal diseases
- Increase Mn to toxic levels





Images from Creative Commons




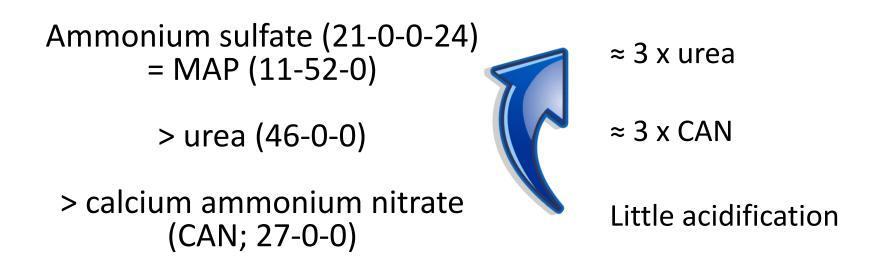
Image from CIMMYT, Int.

Conditions for low soil pH

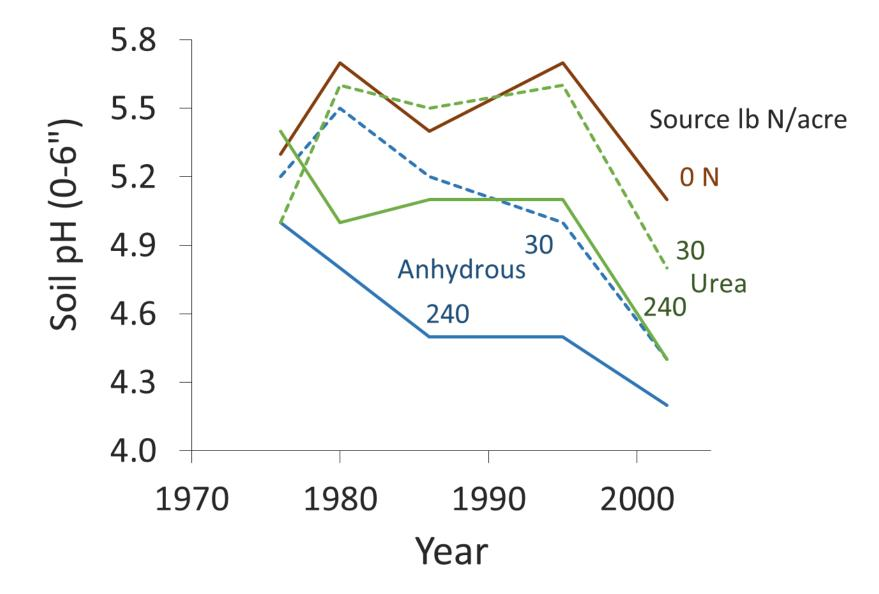
- Soils with low buffering capacity, granitic > calcareous
- Sandy soils > clay
- Historical forest/long term cropland > historical grassland (still have buffering capacity)
- Crop residue removal removes Ca, Mg, K, all "+" ions
- No-till (concentrates acidity in 3-5" zone)
- Leaching loss of nitrate (NO₃⁻)
- Nitrification: NH_4^+ (fertilizer) + $2O_2 \rightarrow NO_3^- + H_2O + 2H^+$



Fertilizers differ in potential to acidify the soil

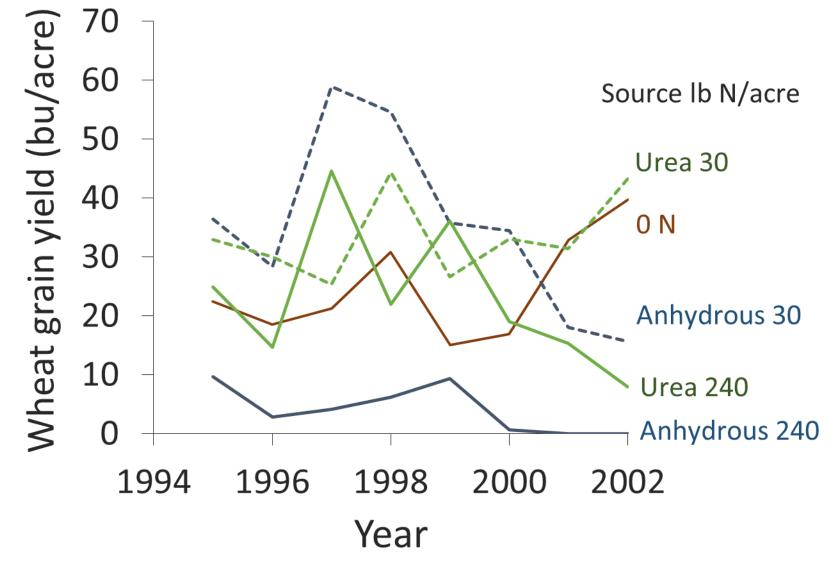


Excess N over time decreases soil pH, regardless of source



Schroder et al., 2011, OK, Grant silt loam, 32" rainfall, treatments started 1971, recommended N = 80 lb N/acre

Excess N over time decreases wheat yield likely due to lowered pH and aluminum toxicity



Schroder et al., 2011, OK, Grant silt loam, 32" rainfall, treatments started 1971, recommended N = 80 lb N/acre

Questions?



Soil sample

- Al (KCl or CaCl₂ extraction) 2-5 ppm (mg Al/kg) toxic to some species, > 5 ppm toxic to most. Highwood Bench where pH close to 4.5: Al = 20 to 169 ppm (Wichman, unpub data)
- Percent saturation of Al, 10-30% of CEC = plant toxic (McFarland et al, 2015; Kariuki et al, 2007)

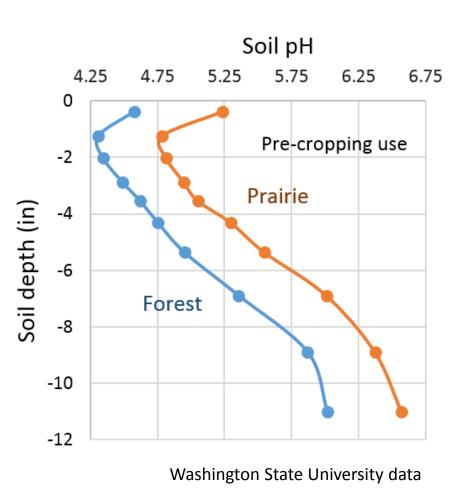
Mature plant tissue total Al >200 ppm = toxic (Koenig et al, 2011)

pH soil testing

- Sample top foot of soil, divide into 0-3, 3-6, 6-9 and 9-12" increments
- Get exchangeable acidity as % of CEC

>60% exchangeable acidity indicates potential toxicity (Koenig et al, 2011)

- Compare between 'good' and 'bad' areas – use color kits to select 'bad' soils to send to lab
- pH varies seasonally, compare samples taken the same time of year



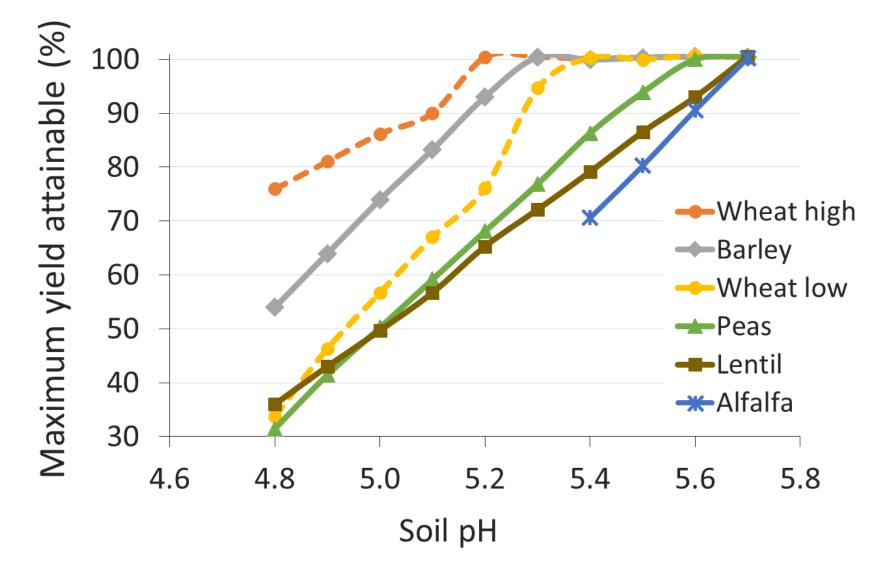
Managing low pH

- Plant Al-tolerant crops or varieties
- Leave crop residue in field retains base cations and SOM buffers pH changes and Al toxicity
- Use legumes in rotation they don't need N fertilizer
- Inversion till to mix acid zone throughout plow layer – one-time summer tillage doesn't negate long term benefits of no-till (Norton et al., 2014)

Managing low pH (cont.)

- Use practices to optimize N use efficiency – no left-over N
- Amend with lime, or seed-place lime to compensate for annual N application
- Band P with seed (binds some Al)
- Select N source with lower acidifying potential, e.g. Ca-nitrate


Crop species vary in tolerance to low soil pH legumes are least tolerant



McFarland et al., 2015

Wheat high vs. low Al tolerant varieties

Wheat varieties have different tolerance to pH and Al



 Custer Ok101
 Jagalene
 Jagger 2174
 AP502CL
 Ok102
 2137

 6.6
 5.5
 6.0
 5.8
 5.9
 6.2
 6.4
 5.3

 Threshold pH

Winter wheat varieties with higher pH and Al tolerance

- Judee based on variety screening in Oklahoma
- Warhorse and Bearpaw have gene for Al tolerance (P Bruckner pers comm)

http://plantsciences.montana.edu/crops

Benefits of liming on acid soils

Soil pH	Direct effect on crop	Indirect effect			
6.1-6.5	None	Soil structure, crusting; small seed crops; reduced power need for tillage			
5.6-6.0	Rhizobia health for N- fixation; legumes and barley	As above; microbial activity; release of plant nutrients			
5.1-5.5	As above; reduce Al and Mn toxicity; availability of P and other nutrients; most crops	As above			
<5.1	As above; all crops; few can produce if not limed	As above			
Source: Albert Agriculture & Forestry					

Lime need to raise soil to pH 6.5 decreases as soil texture becomes more coarse and initial pH increases

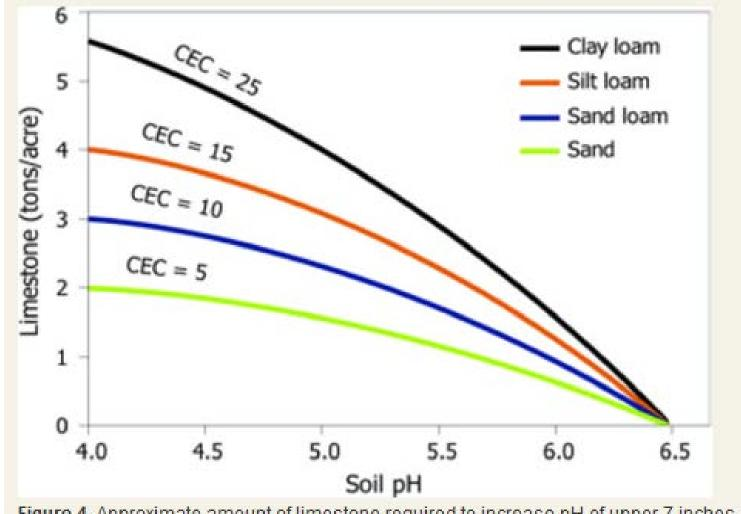


Figure 4. Approximate amount of limestone required to increase pH of upper 7 inches of soil to 6.5 for 4 soils with differing CECs. Adapted from Halvin et al., 1999.

Liming rate

- Know:
 - Calcium carbonate equivalent (CCE; how the source compares to pure CaCO₃)
 - Lime score (LS; adds factors for moisture and fineness to CCE)
 - Desired pH
 - >5 to reduce Al toxicity
 - >5.5 to have some buffer
 - >6 to be good for 10+ years
 - Desired crop
- Rate: from soil test lab or calculate (WSU equation)
 Lime rate (ton/acre) = 1.86*(final desired pH 4.6)

Calculate cost/acre

- Soil test lab provides recommended rate based on soil test and desired crop
- Recommended rates given in units CaCO₃ adjust for "lime score" (LS):

(Rate/LS) x 100 = rate of given source

Rate x \$/ton = \$/acre

e.g. soil test recommends 6,000 lb CaCO₃/acre

	Product 1	Product 2
LS	89	67
\$/ton	\$75	\$62
Ton product	6000/89x100 = 6,741=3.37 ton	4.48 ton
\$/acre	\$253	\$278

Lime characteristics vary among sources

Material	CCE (%)	LS	Ca (%)		
Common mined products					
Limestone (CaCO ₃)	90-100	90-100	32-39		
Dolomite (CaCO ₃ +MgCO ₃)	95-110	95-110	18-23		
Specialty oxides and hydroxides					
Hydrated lime (Ca[OH] ₂)	120-135	120-135	54		
Burnt lime or calcium oxide (CaO)	150-175	150-175	71		
By-products		\frown			
Sugar beet lime	76	40-50	25		
Source: Oregon State University; Dry weight basis					
CCE calcium carbonate equivalent; LS lime score					

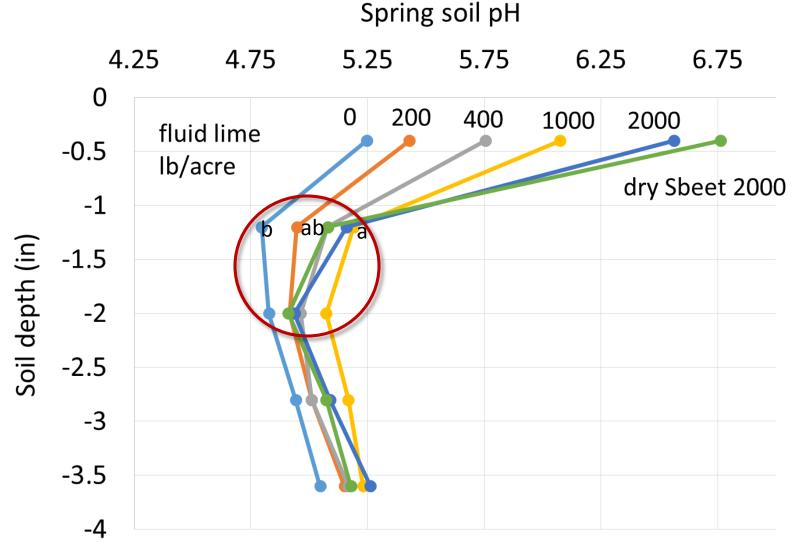
How much does lime cost in Choteau (delivered)? Limestone vs Sugarbeet lime

Treatments



- Lime
 - Broadcast 2-8 yrs. to reach 4" depth (Brown et al, 2008)
 - Surface spray 6 mo. to reach 2-3" depth (McFarland 2015)
 - Incorporated better but more \$
 - Seedplaced lime pellets works in no-till, reduces Al toxicity in root zone with less lime/acre (Huggins et al, 2004)
- P with seed

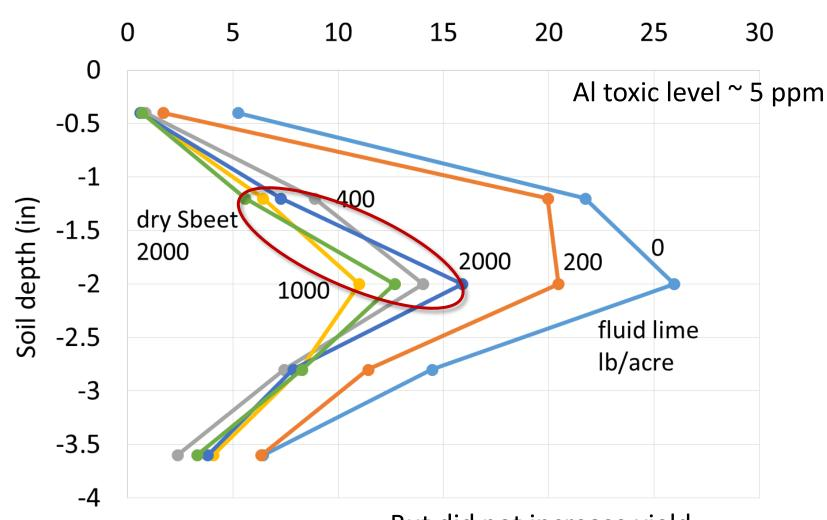
Only high rates of surface applied lime change pH at seed depth within 6 months after application



McFarland 2015 (thesis defense, WSU)

Surface applied lime does reduce Al concentration at seed depth within 6 months after application

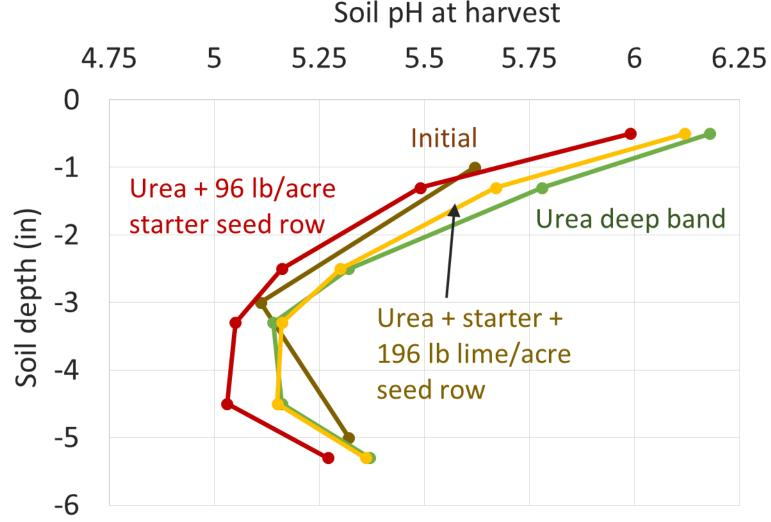
Spring soil Al (KCl, ppm)



McFarland et al, 2015

But did not increase yield

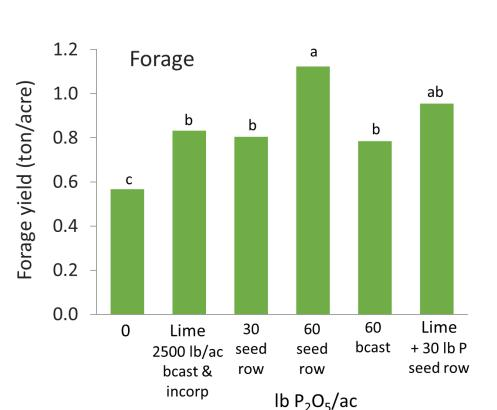
Seed placed lime reduces acidity caused by seed-placed fertilizer

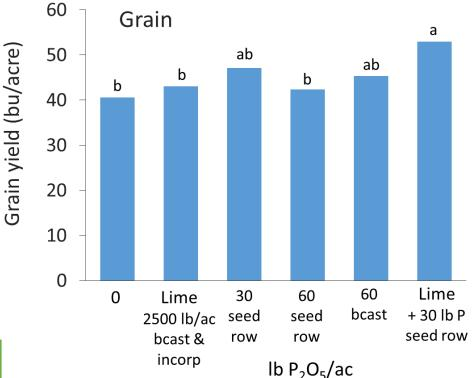


Huggins et al., 2004, Palouse Prairie, WA

Gypsum generally for sodic soils but with the seed helps with Al toxicity

P fertilizer is quick acting 'band-aid' to increase wheat yield even when P soil test is sufficient





Kaitibie et al., 2002, OK



- Cropland soils are becoming more acidic, at least on Highwood Bench, in part due to N fertilization
- This reduces yields for several reasons
- Management options exist to cope with, slow down or reverse the trend of soil acidification
- My colleague, Rick Engel, is writing a Fertilizer Check-Off proposal to study this issue.

Questions?

Increase in alfalfa yield with lime application, Lane County, OR, 1926. Image from Oregon State University

> For more information on soil fertility see MSU Extension's: <u>http://landresources.montana.edu/soilfertility</u>

For more information on acidic soils in PNW see WSU's site: <u>http://smallgrains.wsu.edu/soil-and-water-resources/soil-</u> <u>acidification-in-the-inland-northwest/</u>